

Report No. <u>12162</u> Date: <u>01/30/08</u>

Fuel Reduction Pilot Program

CONDUCTED AT

CIVIL COURT HOUSE & COUNTY OFFICE BUILDING

FOR

Atlantic County, New Jersey

TEST RESULTS For HOT-WATER BOILERS

> A Confidential Report Prepared by Intellidyne LLC

Antellidyne	90 Pratt Oval Glen Cove, NY 11542 Phone:516-676-0777 Fax: 516-676-2640	ſ	Pest Rep Report No.)0[ft 12162-1
Customer: Atlantic County		Test Site Locati County Office		te: 01/30/08
Test Type: I HEATING	AIR CONDITIONING	REFRIGERATION		
Product Tested: HW LCH]LCS 🔽 CHW 🗌 CHS	AC CAC RU		
Type of Equipment: Manufacturer: Cleaver Brooks Model: CB900-125 Capacity / SetPt: 5,175,000 BTU / 180 F Fuel Type: Natural Gas Application: Space Heating Area Served: Entire Building Misc. Water Temp reset by EMS throut	gh mixing valve	Test Start Test End No. of Days in	Date: 01/08/08	
BURNER RUN-TIME:		-	BURNER USAGE FACTO	<u>DR</u> :
IntelliCon ON-DAYS: 114:31:04	✓ in HRS.	in MIN.	IntelliCon On-Days: 17	<mark>%</mark>
IntelliCon OFF-DAYS: 125:29:22	RUN-TIME was re	educed by: 8.74%	IntelliCon Off-Days: 19	%
HEATING DEGREE-DAYS (FOR TEST I	PERIOD) It was 3.0%	Colder on the On-Days.	USAGE PER DEGREE	
IntelliCon OFF-DAYS: 297 ======= Total Degree-Days: 603			OFF-DAYS: 0:25:	21
SOLAR LOAD COMPENSATION: (Lum	ens/Sq. Ft.)		Individual Boiler	Data
IntelliCon ON-DAYS: 2678515			<u>ON-DAY</u>	<u>OFF-DAY</u>
IntelliCon OFF-DAYS: 3141900	It was 14.75%	Sunnier on the OFF-Days.	Boiler #1 RT: 30:33:48 CYCLES: 185	25:27:46 419
BURNER CYCLING REDUCTION:			Boiler #2 RT: 83:57:16	100:01:36
IntelliCon ON-DAYS: 555			CYCLES: 370	1211
IntelliCon OFF-DAYS: 1630	Cycling was r	educed by: 66.0%	Boiler #3 RT: N/U	N/U
Adj. Savings = 12.88%			CYCLES:	
COMMENTS:				

180 160 140

 120

 100

 0

 0

 0

 0

 0

 0

 0

 0

 0

 0

 0

 0

 0

 0

 0

 0

 0

 0

 0

 0

 0

 0

 0

 0

 0

 0

 0

 0

 0

 0

 0

 0

 0

 0

 0

 0

 0

 0

 0

 0

 0

 0

 0

 0

 0

 0

 0

 0

 0

 0

 0

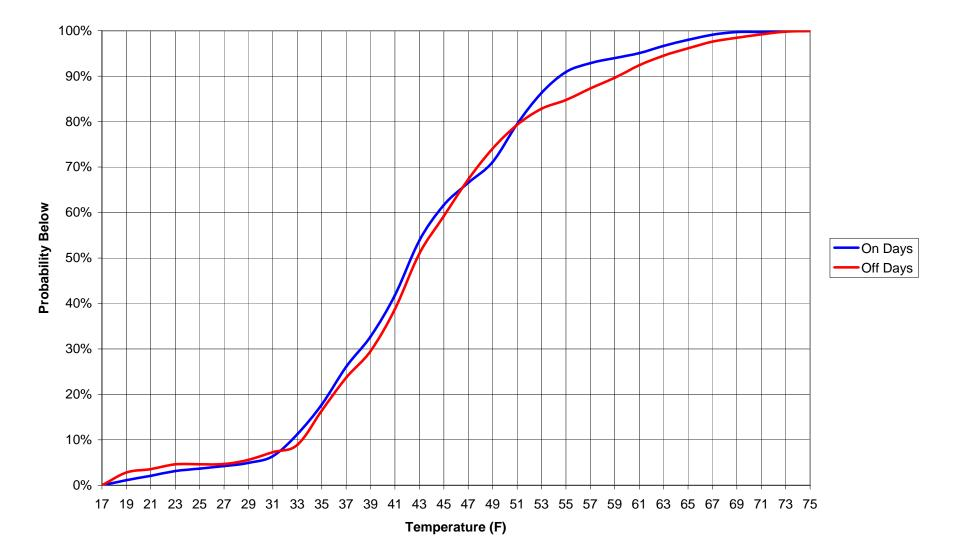
 0

 0

 0

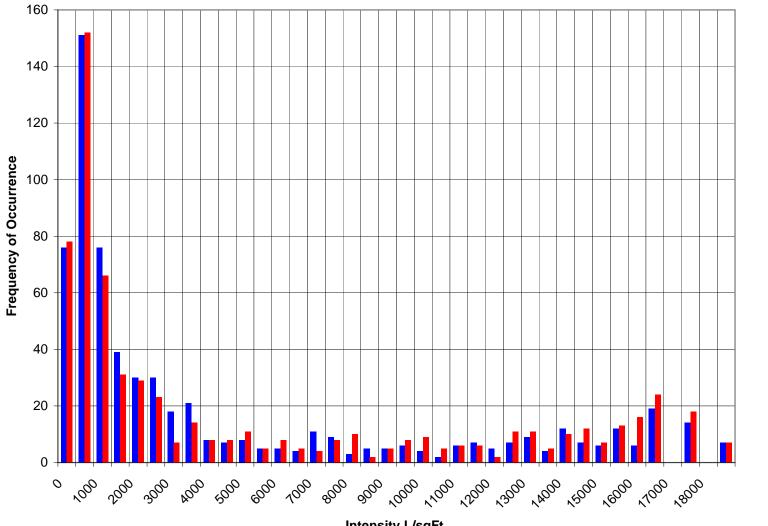
 < On Days Off Days 40 20 0 17 19 21 23 25 27 29 31 33 35 37 39 41 43 45 47 49 51 53 55 57 59 61 63 65 67 69 71 73 75 Temperature (F)

Atlantic City - County Office Building Outside Air Temperature Histogram (12/12/07 - 1/8/08)



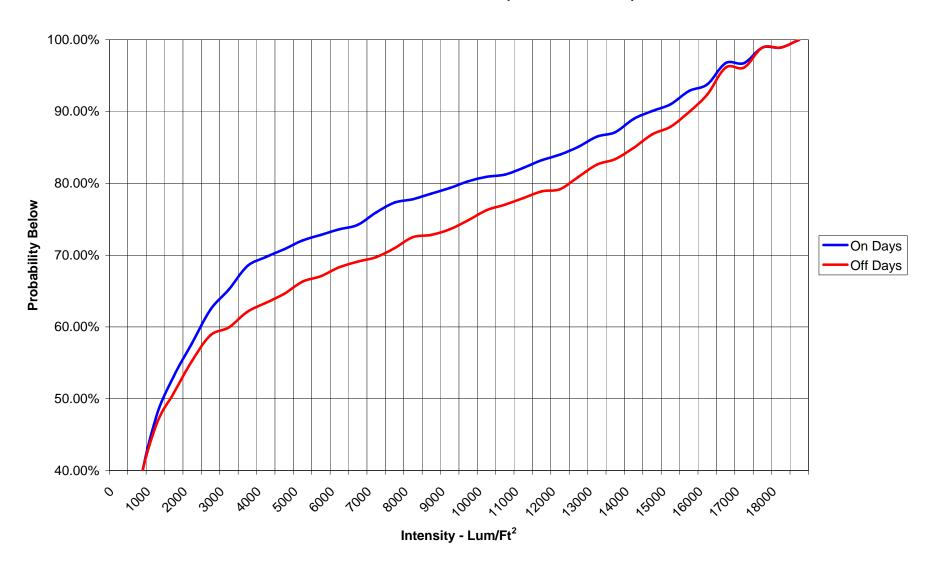
Atlantic City - County Office Building Outside Air Temperature Probabilities (12/12/07 - 1/8/08)

Atlantic City - County Office Building Solar Influence Histogram (12/12/07 - 1/8/08)



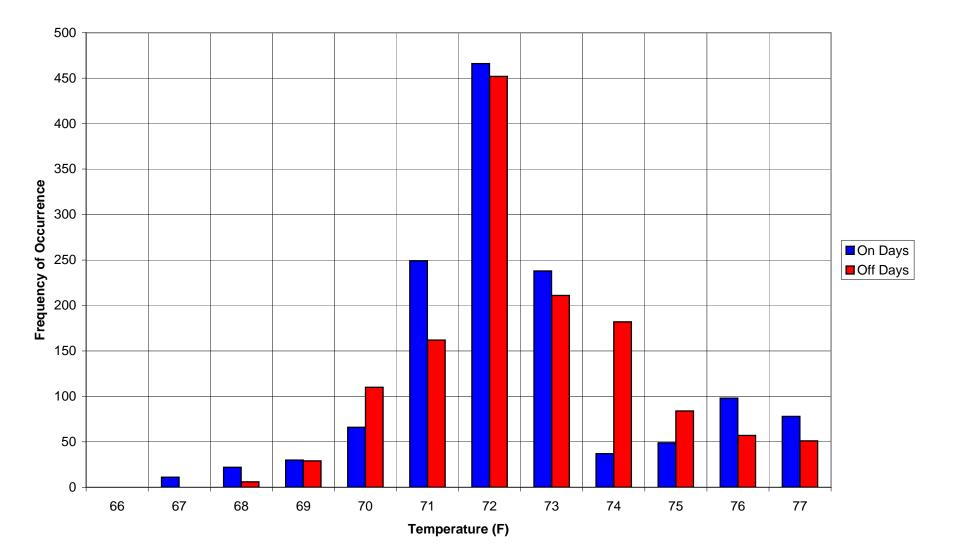


Intensity L/sqFt.

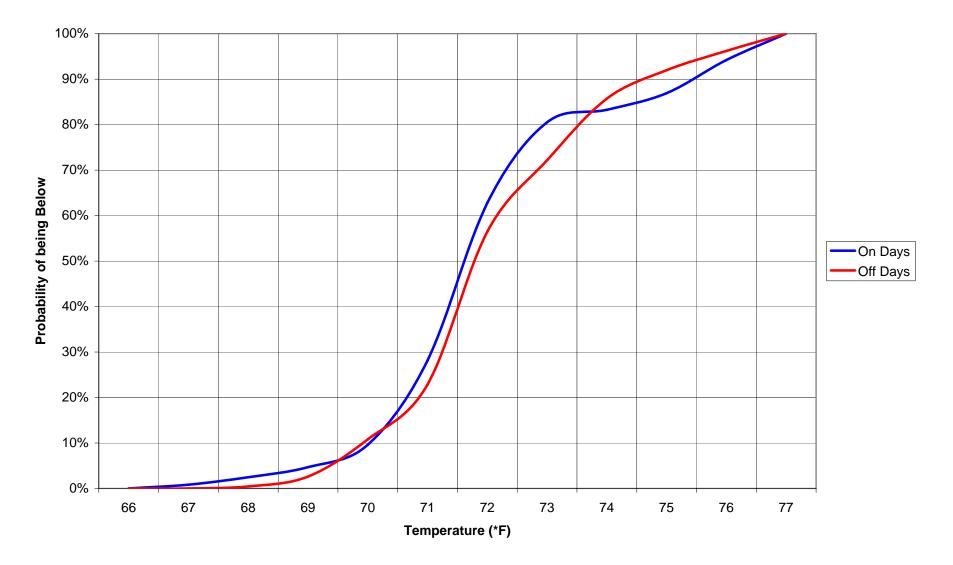


Atlantic City - County Office Building Solar Influence Probabilities (12/12/07 - 1/8/08)

Atlantic City - County Office Building Space Temperature Histogram (12/12/07 - 1/8/08)



Atlantic City - Civil Office Building Space Temperature Probabilities (12/12/07 - 1/8/08)



Antellidyne	90 Pratt Oval Glen Cove, NY 11542 Phone:516-676-0777 Fax: 516-676-2640	ſ	est Rep Report No.	12162-2
Customer: Atlantic County		Test Site Location		te: 01/30/08
Test Type: I HEATING	AIR CONDITIONING	REFRIGERATION		
Product Tested: HW LCH]LCS 🔽 СНЖ 🗌 СНS	🗖 AC 🔲 CAC 🔄 RU	OTHER:	
Type of Equipment: Manufacturer: Cleaver Brooks Model: CB900-125 Capacity / SetPt: 5,175,000 BTU / 180 F Fuel Type: Natural Gas Application: Space Heating Area Served: Entire Building Misc. Water Temp reset by EMS throut	gh mixing valve	Test Start E Test End No. of Days in	Date: 01/08/08	
BURNER RUN-TIME: IntelliCon ON-DAYS: 161:09:29 IntelliCon OFF-DAYS: 172:22:11	✓ in HRS. RUN-TIME was re	in MIN.	BURNER USAGE FACTO IntelliCon On-Days: 24 IntelliCon Off-Days: 26	4%
HEATING DEGREE-DAYS (FOR TEST I IntelliCon ON-DAYS: 321 IntelliCon OFF-DAYS: 310 Total Degree-Days: 631		Colder on the On-Days.	USAGE PER DEGREE ON-DAYS: 0:30: OFF-DAYS: 0:33:	:07
SOLAR LOAD COMPENSATION: (Lum	ens/Sq. Ft.)		Individual Boile	
IntelliCon ON-DAYS: 582478 IntelliCon OFF-DAYS: 627225	It was 7.13%	Sunnier on the OFF-Days.	ON-DAY Boiler #1 RT: 49:28:46 CYCLES: 232	OFF-DAY 55:15:25 514
BURNER CYCLING REDUCTION: IntelliCon ON-DAYS: 387			Boiler #2 RT: 111:40:43 CYCLES: 155	117:06:46 385
IntelliCon OFF-DAYS: 899	Cycling was re	educed by: 57.0%	Boiler #3 RT: N/U CYCLES:	N/U
Adj. Savings = 10.83%	2			

180 160 140

 120

 100

 0

 0

 0

 0

 0

 0

 0

 0

 0

 0

 0

 0

 0

 0

 0

 0

 0

 0

 0

 0

 0

 0

 0

 0

 0

 0

 0

 0

 0

 0

 0

 0

 0

 0

 0

 0

 0

 0

 0

 0

 0

 0

 0

 0

 0

 0

 0

 0

 0

 0

 0

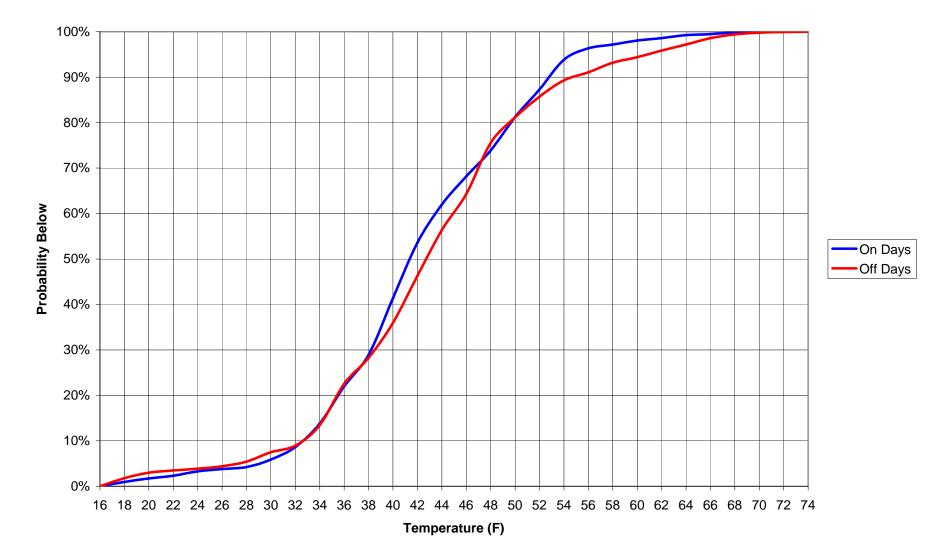
 0

 0

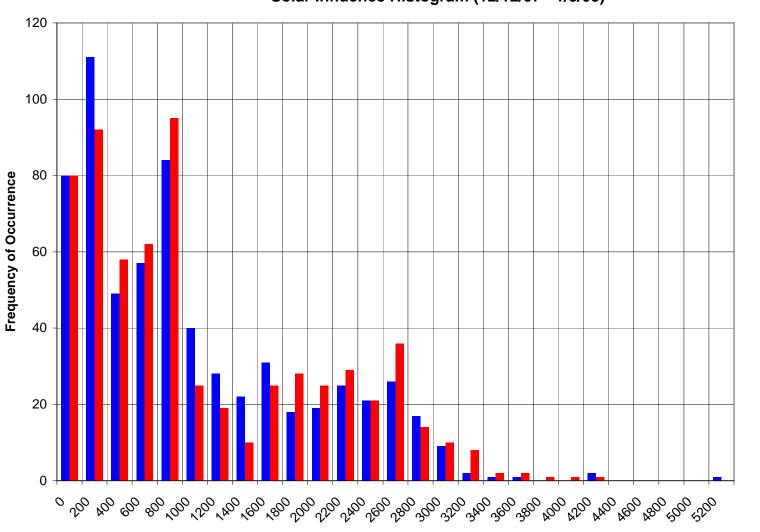
 0

 < On Days Off Days 40 20 0 16 18 20 22 24 26 28 30 32 34 36 38 40 42 44 46 48 50 52 54 56 58 60 62 64 66 68 70 72 74 Temperature (F)





Atlantic City - Civil Court House Outside Air Temperature Probabilities (12/12/07 - 1/8/08)

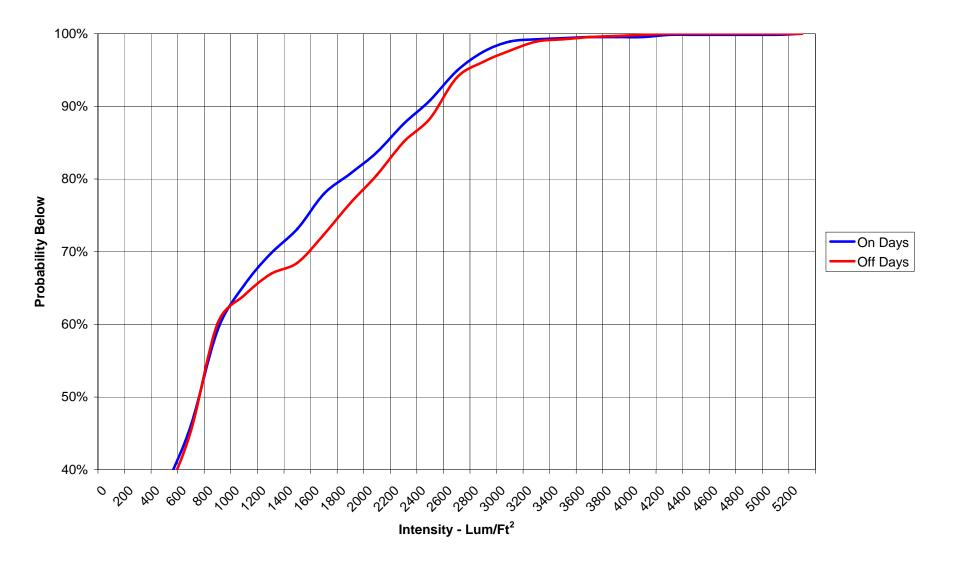


Atlantic City - Civil Court House Solar Influence Histogram (12/12/07 - 1/8/08)

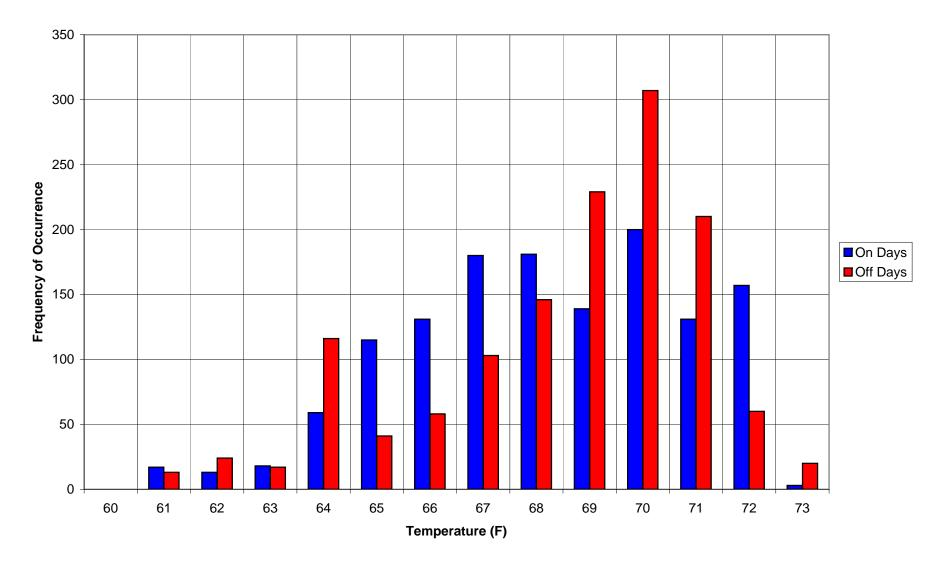


Intensity L/sqFt.

Atlantic City - Civil Court House Solar Influence Probabilities (12/12/07 - 1/8/08)



Atlantic City - Civil Court House Space Temperature Histogram (12/12/07 - 1/8/08)



Atlantic City - Civil Court House Space Temperature Probabilities (12/12/07 - 1/8/08)

