

Report No. <u>12131</u>

Date: 7/21/04

Electricity Reduction Pilot Program

CONDUCTED AT

I PARK

LOCATED IN

Lake Success, NY

TEST RESULTS
FOR
COMMERCIAL AIR CONDITIONING

A Confidential Report

Prepared by

Intellidyne LLC

EXECUTIVE SUMMARY

The attached report summarizes the Energy Saving Performance of the IntelliCon[®] "CAC" energy saving control applied to a Carrier 50 ton packaged commercial air conditioning system. The CAC Control was installed on June 29th, 2004 on a Carrier model 48EJE 054 Series 600E roof top package unit at the I Park Business Park, 1111 Marcus Ave in Lake Success, New York.

During the test period, data was collected on the following environmental factors: Solar (Lumens per square foot), Outside air temperature (converted to cooling degree days) and indoor air temperature within the space being conditioned. Additionally data was collected on the compressor run-time (in hours).

The test data was collected during the period beginning at mid-night (12:00:01 AM) on June 30 and ran through mid-night (11:59:59 PM) on July 13th. Using alternating days we have seven days of data with the IntelliCon Control in the circuit and seven days of data with the IntelliCon control out of the circuit. The chart below reflects the "on" (in circuit) and off (out of circuit) days.

<u>Date</u>	On Day	Off Day
June 30 Wednesday		X
July 1 Thursday	X	
July 2 Friday		X
July 3 Saturday	X	
July 4 Sunday		X
July 5 Monday	X	
July 6 Tuesday		X
July 7 Wednesday	Χ	
July 8 Thursday		X
July 9 Friday	X	
July 10 Saturday		X
July 11 Sunday	X	
July 12 Monday		X
July 13 Tuesday	X	

The test data results are summarized below with detailed charts attached.

Solar Load was 8.55% greater for the on days: 237 L/sq ft (on days) 219 L/sq ft (off days)

Cooling Degree Days were 5.3% less for on days: 24 CDD (on days)

25 CDD (off Days)

<u>Compressor run time</u> for the system was reduced by 13.69% when the IntelliCon CAC control was in the circuit.

<u>Indoor temperature</u>; Over all the temperature in the space was improved (cooler) on the days when the IntelliCon "CAC" control was in the circuit. (See indoor temperature probability chart)

In summary, based on the results from this test and using \$.08 per KWH for the cost of electricity, we have estimated the annual savings with the IntelliCon CAC controls installed on both compressors, to be \$1367.00. These savings will provide a pay back period of just over 7 months and a recurring annual return on investment of over 160%.



90 Pratt Oval Glen Cove, NY 11542 Phone:516-676-0777 Fax: 516-676-2640

Test Report

Report No. 12131

Date: 07/21/04

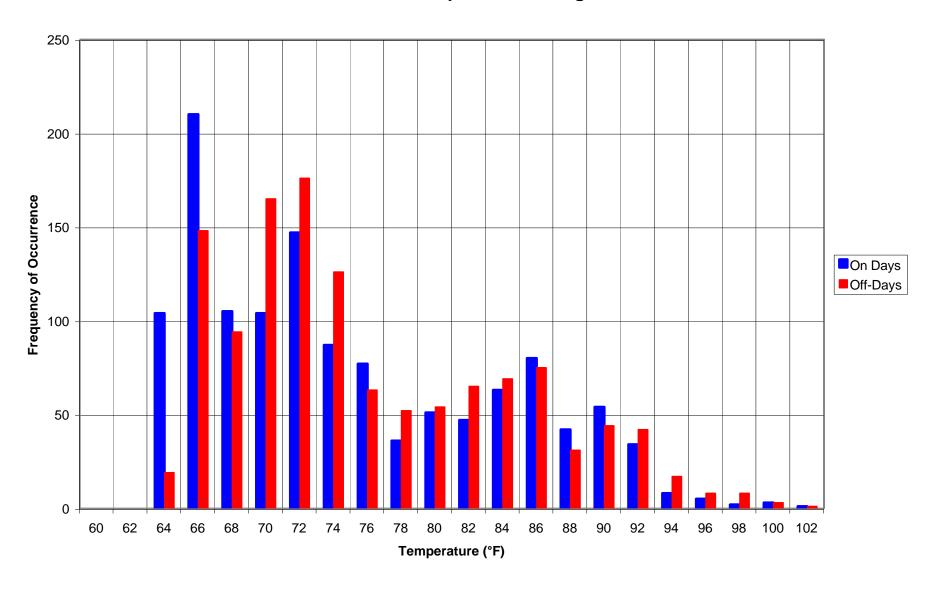
Customer:							Test Sit	te Locati	on:		Dutoi	****
Henick-Lane S	Service						I Park					
44-22 Ninth St	treet						1111 N	Marcus A	Ave.			
Long Island City, NY 11101						Lake Success, NY 11042						
Attn: Timothy Gua	arnieri											
Test Type:	HEATIN	IG	✓ AIR CO	NDITIONING		REFRI	GERATION		ОТ	THER:		
Product Tested:	HW	LCH	LCS	CHW	CHS	☐ AC	✓ CAC	RU	ОТ	HER:		
Type of Equipme	ent:											
Manu.: Carrier							_					
Model: 48EJE 05			4 00 Tax		\		Te	est Start	Date:	06/30/04		
Capacity: Total of Actual Volts, Amp					ors)		-	Test End	Date:	07/13/04		
Actual Volts, Amp			- 3						Dato	======		
Setpoint: 70° F fro	om 5 am - 7	pm 75° F	from 7 pm	ı - 5 am			No. o	f Days in	Test:	14		
Area Served: Con	nmon Hall											
COMPRESSOR	RUN-TIME	:		✓ in ⊦	IRS.	in MIN	l.			COMPRESSOR U	SAGE FAC	TOR:
IntelliCor	ON-DAYS	3: 173:45:	46							IntelliCon On-Day	ys: <mark>52%</mark>	
IntelliCon	OFF-DAYS	3: 201:19:	45	RUN-T	IME was re	educed by	: 13.69	%		IntelliCon Off-Da	ys: <mark>60%</mark>	
COOLING DEGR	REE-DAYS	(FOR TES	T PERIOD))								
IntelliCor	1 ON-DAYS	S:	24	It was	5.3%	Cooler o	n the ON-I	Days.				
IntelliCon	OFF-DAYS	S:	25									
Total D	David		<u> </u>									
l Otal De	egree-Days	S:[<u>49</u>									
SOLAR LOAD C	OMPENSA	TION: (Lu	ımens/Sq.	Ft.)								
IntelliCor	ON-DAYS	S: 2	37									
IntelliCon	OFF-DAYS	S: 2	. <mark>19</mark>	It was	8.55%	Sunnier	on the On-	-Days.				

Savings = 13.69%

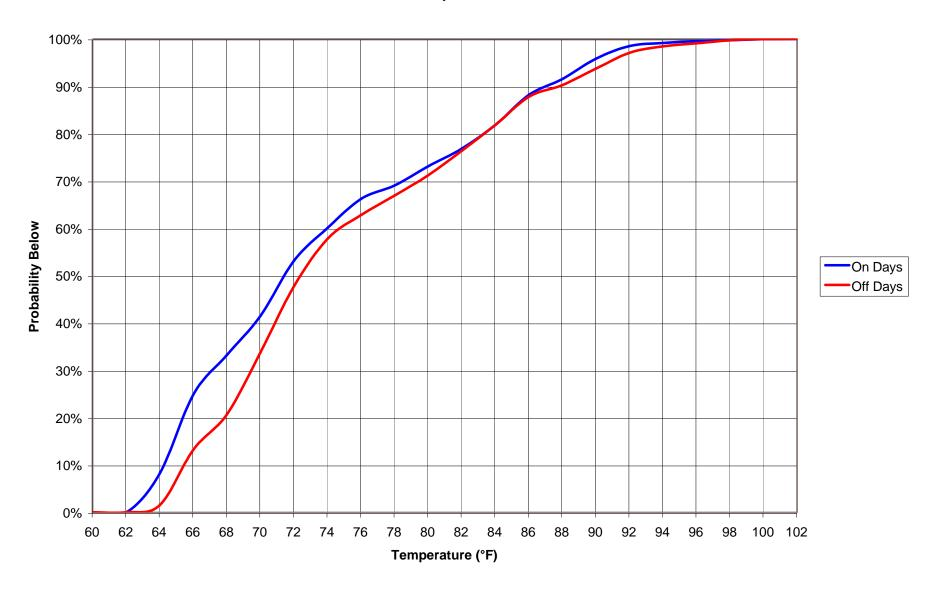
COMMENTS:

The equipment tested contained two (2) compressors, both of which had IntelliCons installed on them. As such, the consumption of both compressors are combined and treated as one for the purpose of this analysis. The actual run-time for compressor # 1 was ~ 102.3 Hrs on the "On" days and for ~ 116.2 Hrs. on the "Off" days. Compressor #2 ran for ~ 71.5 Hrs. on the "On" days and for ~ 85.2 Hrs. on the "Off" days. The Solar load (greater on the "On" days) negated the impact of the Cooling Degree-Days and thus neither was used to normalize the compressor run-time data. Thermostat settings indicated setpoints of 70° day / 75° night, testing revealed 72° day / 76° night.

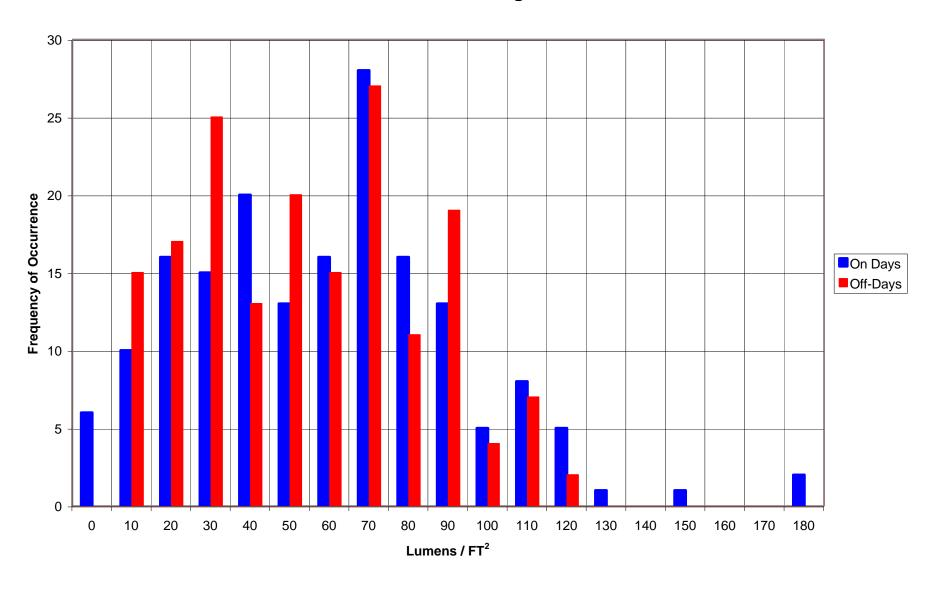
Outside Air Temperature Histogram



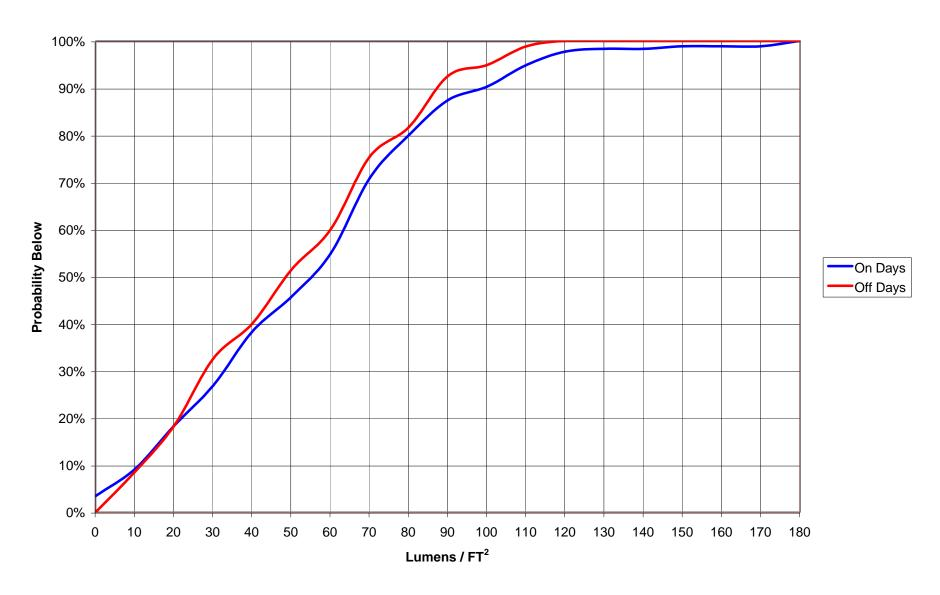
Outside Air Temperature Probabilities



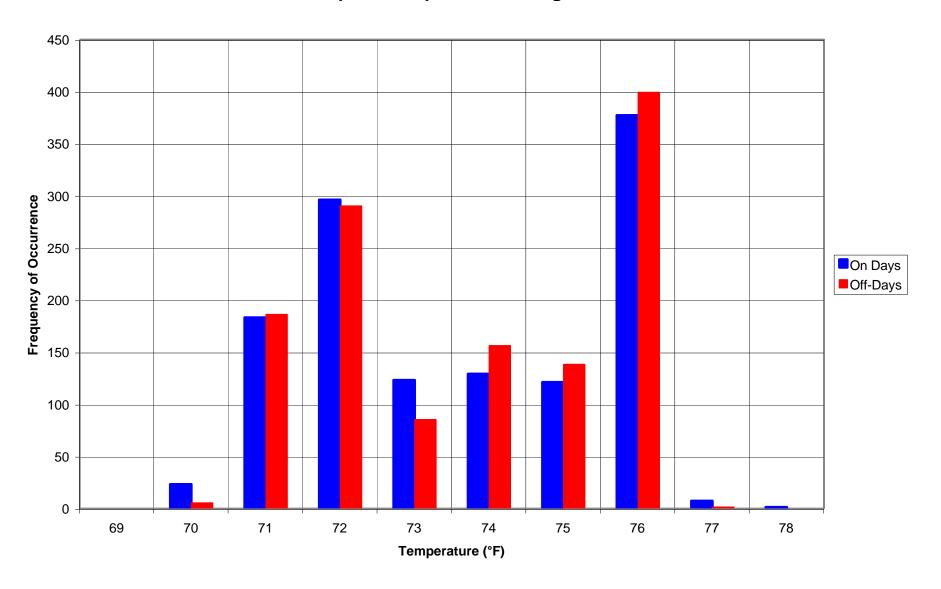
Solar Load Histogram



Solar Load Probabilities



Space Temperature Histogram



Space Temperature Probabilities

